

Nd/M Series

KEY FEATURES

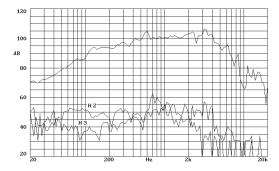
- Exceptional power handling: 200 w AES
- Compact neodymium magnet system
- 3" (77 mm) edgewound aluminium ribbon voice coil
- High efficiency: 8.8%
- Low weight (3.7 kg)
- Extended frequency response with low distortion and excellent linearity
- Designed for the mid-frequencies reproduction



GENERAL DESCRIPTION

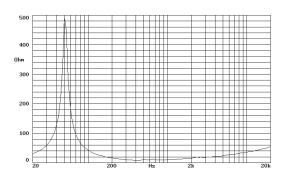
This 10" mid bass frequency loudspeaker features a compact, powerful neodymium magnet system, providing exceptional energy level and reducing the total loudspeaker mass. This results in exceptional high efficiency (8.8%), low distortion and excellent linearity, with extended response.

FREQUENCY RESPONSE AND DISTORTION CURVES

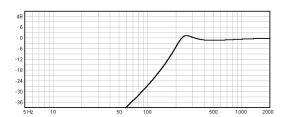


Note: on axis frequency response measured with loundspeaker standing on infinite baffle in anechoic chamber, 1w @ 1m.

FREE AIR IMPEDANCE CURVE

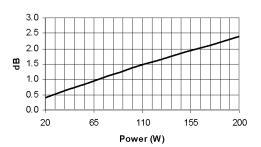


PREDICTED I OW FREQUENCY RESPONSE



Note: Bass-reflex cabinet, Vb=20 I, fb=240 Hz

POWER COMPRESSION LOSSES



Note: These losses are calculated from a five minutes AES power test applying band limited pink noise (100-5000 Hz). The loudspeaker is free-air standing.





Nd/M Series

TECHNICAL SPECIFICATIONS

Nominal diameter 250 mm. 10 in. Rated impedance 8 ohms. Minimum impedance 8 ohms. Power capacity* 200 w AES **Program Power** 400 w 103 dB 2.83v @ 1m @ 2π Sensitivity Frequency range 80 - 6000 Hz Recom. enclosure vol. 20 / 50 I 0.7 / 1.75 ft3 Voice coil diameter 77 mm. 3 in. Magnetic assembly weight 3 kg. 6.6 lb. **BL** factor 25.4 N/A **Moving mass** 0.033 kg. Voice coil length 12 mm. Air gap height 11 mm. X damage (peak to peak) 16 mm.

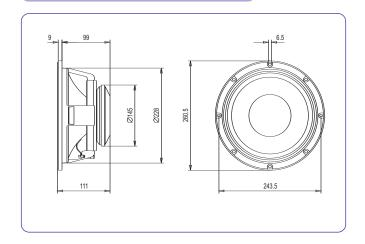
MOUNTING INFORMATION

Overall diameter	260.5 mm.	10.25 in.
Bolt circle diameter	243.5 mm.	9.6 in.
Baffle cutout diameter:		
-Front mount	228 mm.	9 in.
-Rear mount	228 mm.	9 in.
Depth	111 mm.	4.4 in.
Volume displaced by driver	2	0.07 ft ³
Net weight	3.8 kg.	8.36 lb.
Shipping weight	4.1 kg.	9.02 lb.

THIELE-SMALL PARAMETERS**

Resonant Frequency, fs	53 Hz
D.C. Voice Coil Resistance, Re	5.5 ohms.
Mechanical Quality Factor, Qms	10.1
Electrical Quality Factor, Qes	0.09
Total Quality Factor, Qts	0.09
Equivalent Air Volume to Cms, Vas	56 I
Mechanical Compliance, Cms	273 µm/N
Mechanical Resistance, Rms	1.1 kg/s
Efficiency, ηο (%)	8.8
Effective Surface Area, Sd (m²)	0.038 m ²
Maximum Displacement, Xmax	2 mm.
Displacement Volume, Vd	106 cm ³
Voice Coil Inductance, Le @ 1kHz	1.5 mH

DIMENSION DRAWINGS



MATERIALS

• Basket: Cast aluminium

Cone: Paper

Surround: Treated cloth

• Voice coil: Edgewound aluminium ribbon

• Magnet: Neodymium

Notes

* The power capacity is determined according to AES2-1984 (r2003) standard. Program power is defined as the transducer's ability to handle normal music program material.

** T-S parameters are measured after an exercise period using a preconditioning power test. The measurements are carried out with a velocity-current laser transducer and will reflect the long term parameters (once the loudspeaker has been working for a short period of time).



Polígono Industrial Moncada II · C/. Pont Sec, 1c · 46113 MONCADA - Valencia (Spain) · Tel. (34) 96 130 13 75 · Fax (34) 96 130 15 07 · http://www.beyma.com · E-mail: beyma@beyma.com ·