

# 15/1/15MW/Nd

# LOW FREQUENCY TRANSDUCER

# KEY FEATURES

- Good power handling (400 w AES)
- Excellent sensitivity (99 dB)
- Extended frequency response (30 3500 Hz)
- Neodymium magnets
- Aluminium basket

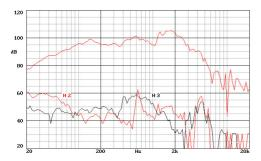
# TECHNICAL SPECIFICATIONS

**Nominal diameter** 380 mm. 15 in. Rated impedance 8 ohms Minimum impedance 5.8 ohms Power capacity\* 400 w AES Program power 800 w Sensitivity 99 dB 2.83v @ 1m @ 2π Frequency range 30 - 3500 Hz Recom. enclosure vol. 50 / 130 I 1.75 / 4.59 ft.3 62.4 mm. 2.5 in. Voice coil diameter Magnetic assembly weight 2.54 kg. 5.59 lb. **BL** factor 17.2 N/A Moving mass 0.090 kg. Voice coil length 17.5 mm Air gap height 10 mm X damage (peak to peak) 27.5 mm

# THIELE-SMALL PARAMETERS\*\*

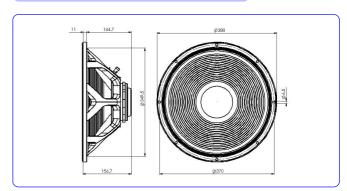
Resonant frequency, fs	42 Hz
D.C. Voice coil resistance, Re	5 ohms.
Mechanical Quality Factor, Qms	7.62
Electrical Quality Factor, Qes	0.40
Total Quality Factor, Qts	0.38
Equivalent Air Volume to Cms, Vas	176 l
Mechanical Compliance, Cms	160 μm / N
Mechanical Resistance, Rms	3.11 kg / s
Efficiency, ηο (%)	3.1
Effective Surface Area, Sd (m²)	0.0880 m <sup>2</sup>
Maximum Displacement, Xmax***	6.5 mm
Displacement Volume, Vd	572 cm <sup>3</sup>
Voice Coil Inductance, Le @ 1 kHz	1.7 mH

## FREQUENCY RESPONSE AND DISTORTION



Note: on axis frequency response measured with loudspeaker standing on infinite baffle in anechoic chamber. 1w @ 1m.

# DIMENSION DRAWINGS

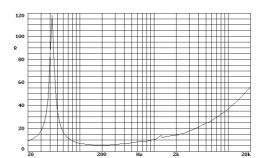


# MOUNTING INFORMATION

Overall diameter Bolt circle diameter Baffle cutout diameter:	388 mm. 15.28 in. 370 mm. 14.57 in.
- Front mount	349.5 mm. 13.76 in.
- Rear mount	355 mm. 13.98 in.
Depth	156.7 mm. 6.17 in.
Volume displaced by driver	5.5 I 0.19 ft. <sup>3</sup>
Net weight	3.6 kg. 7.92 lb.
Shipping weight	4.6 kg. 10.12 lb.

### Notes

# FREE AIR IMPEDANCE CURVE



# beyma //

Polígono Industrial Moncada II · C/. Pont Sec, 1c · 46113 MONCADA - Valencia (Spain) · Tel. (34) 96 130 13 75 · Fax (34) 96 130 15 07 · http://www.beyma.com · E-mail: beyma@beyma.com ·

<sup>\*</sup>The power capacity is determined according to AES2-1984 (r2003) standard.

Program power is defined as the transducer's ability to handle normal music program.

<sup>\*\*</sup>T-S parameters are measured after an exercise period using a preconditioning power test.

<sup>\*\*\*</sup>The Xmax is calculated as (Lvc - Hag)/2 + Hag/3.5, where Lvc is the voice coil length and Hag is the air gap height.