

## 6CX200Fe COAXIAL TRANSDUCER

### **KEY FEATURES**

- High power handling: 200 / 25 W<sub>AES</sub> (LF / HF)
- High sensitivity: 94 / 102 dB (LF / HF)
- Low resonant frequency: 65 Hz
- Demodulating ring in LF unit
- CONEX Spider
- PM-4 diaphragm
- Common ferrite magnet system for both units
- Low weight and mounting depth
- 70° coverage horn for HF dispersion control
- Designed for compact cabinets

## **TECHNICAL SPECIFICATIONS**

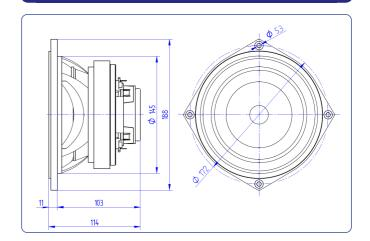
Nominal diameter Rated impedance (LF/HF)	165 mr	m 6,5 in 8 / 8 Ω	
Minimum impedance (LF/HF)	5,3 / 6 Ω		
Power capacity* (LF/HF)	200 / 25 W <sub>AES</sub>		
Program power (LF/HF)	400 / 50 W		
Sensitivity (LF/HF**)	94 dB	1W @ Z <sub>N</sub>	
	102 dB	1W @ Z <sub>N</sub>	
Frequency range	60 - 2	20.000 Hz	
Recom. HF crossover	3,5 kHz or higher (12 dB/oct min slope)		
Voice coil diameter (LF/HF)	50,8 mm	2 in	
	44,4 mm	1,75 in	
BL factor		9,15 N/A	
Moving mass		0,014 kg	
Voice coil length		13 mm	
Air gap height		7 mm	
X <sub>damage</sub> (peak to peak)		32 mm	

## THIELE-SMALL PARAMETERS\*\*\*

Resonant frequency, f <sub>s</sub>	65 Hz
D.C. Voice coil resistance, R <sub>e</sub>	4,9 Ω
Mechanical Quality Factor, Q <sub>ms</sub>	5,1
Electrical Quality Factor, Q <sub>es</sub>	0,34
Total Quality Factor, Qts	0,32
Equivalent Air Volume to C <sub>ms</sub> , V <sub>as</sub>	10,5 I
Mechanical Compliance, C <sub>ms</sub>	408 μm / N
Mechanical Resistance, R <sub>ms</sub>	1,13 kg / s
Efficiency, η <sub>0</sub>	0,8 %
Effective Surface Area, S <sub>d</sub>	0,0135 m <sup>2</sup>
Maximum Displacement, X <sub>max</sub> ****	5 mm
Displacement Volume, V <sub>d</sub>	64 cm <sup>3</sup>
Voice Coil Inductance, L <sub>e</sub> @ 1 kHz	0,3 mH



## **DIMENSION DRAWINGS**



## **MOUNTING INFORMATION**

Overall diameter	188 mm	7,40 in
Bolt circle diameter	172 mm	6,77 in
Baffle cutout diameter:		
- Front mount	145 mm	5,72 in
Depth	106 mm	4,17 in
Volume displaced by driver	0,55 I	0,02 ft <sup>3</sup>
Net weight	3,6 kg	7,9 lb
Shipping weight	4,0 kg	8,8 lb

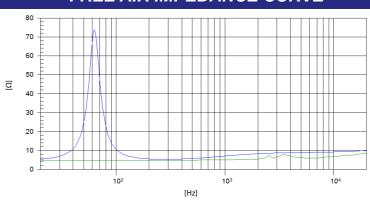
#### Notes

- \* The power capaticty is determined according to AES2-1984 (r2003) standard. Program power is defined as the transducer's ability to handle normal music program material.
- $^{\star\star}$  Sensitivity was measured at 1m distance, on axis, with 1W input, averaged in the range 1 7 kHz.
- \*\*\* T-S parameters are measured after an exercise period using a preconditioning power test. The measurements are carried out with a velocity-current laser transducer and will reflect the long term parameters (once the loudspeaker has been working for a short period of time).
- \*\*\*\* The  $X_{max}$  is calculated as  $(L_{VC}$   $H_{ag})/2$  +  $(H_{ag}/3,5)$ , where  $L_{VC}$  is the voice coil length and  $H_{ag}$  is the air gap height.

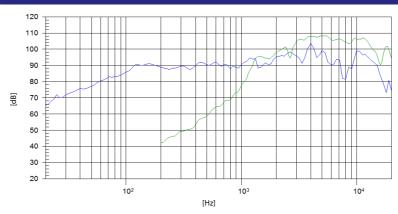


# 6CX200Fe COAXIAL TRANSDUCER

## FREE AIR IMPEDANCE CURVE

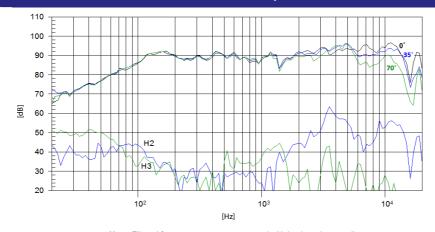


### FREQUENCY RESPONSE



Note: On axis frequency response measured with loudspeaker standing on infinite baffle in anechoic chamber, 1W @ 1m

#### FILTERED AND OFF-AXIS FREQUENCY RESPONSE



Note: Filtered frequency response measured with loudspeaker standing on infinite baffle in anechoic chamber, 1W @ 1m with FD-2CX/Fe

## beyma //

Polígono Industrial Moncada II • C/. Pont Sec, 1c • 46113 MONCADA - Valencia (Spain) • Tel.: (34) 96 130 13 75 • Fax: (34) 96 130 15 07 • http://www.beyma.com • E-mail: beyma@beyma.com •