



SM Series

TECHNICAL SPECIFICATIONS

Throat diameter 25 mm. 1 in. Rated impedance 8 ohms. Minimum impedance 5.2 ohms @ 4 kHz D.C. Resistance 5.6 ohms. 50 w AES above 1.5 kHz Power capacity * 100 w above 1.5 kHz **Program power** Sensitivity ** 105 dB 1 w @ 1m coupled to TD-245 horn Frequency range 0.8 - 18 kHz Recommended crossover 1.5 kHz or higher (12 dB/oct. min.)

Voice coil diameter44.4 mm. 1.75 in.Magnetic assembly weight1.2 kg. 2.64 lb.Flux density1.65 TBL factor8.5 N/A



Overall diameter

Depth

53 mm. 2.08 in.

Mounting

Three M5 threaded holes, 120º apart on 57 mm. (2.24 in.) diameter circle.

Two M5 threaded holes, 180º apart on 76.2 mm. (3 in.) diameter circle.

Mounting hardware is supplied.

 Net weight
 1.3 kg.
 2.86 lb.

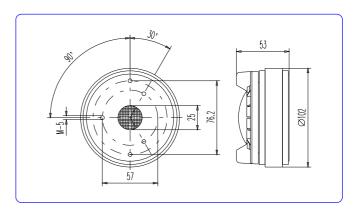
 Shipping weight
 1.4 kg.
 3.1 lb.

MATERIALS

- Diaphragm: mylar.
- Voice coil: edgewound aluminium ribbon.
- Voice coil former: polyimide.
- Magnet: ferrite.



DIMENSION DRAWINGS



Notes:

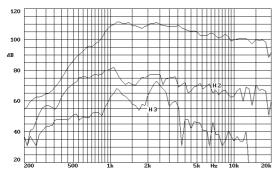
- *The power capacity is determined according to AES2-1984 (r2003) standard.
- Program power is defined as the transducer's ability to handle normal music program material.

 **Sensitivity was measured at 1 m distance, on axis, with 1 w input, averaged in the range 1-7 kHz.

GENERAL DESCRIPTION

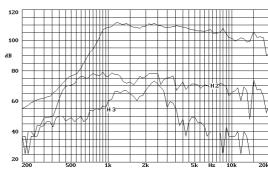
This 1" compression driver features a lightweight mylar diaphragm that provides an excellent high frequency response with low harmonic distortion. Other key features of this model are its excellent sensitivity (105 dB) and its high power handling (50 w AES above 1.5 kHz). By the other hand, the coil-diaphragm assembly is easily field replaceable without soldering.

FREQUENCY RESPONSE AND DISTORTION CURVES



Note: on axis frequency response measured coupled to TD-250 horn in anechoic chamber, 1w @ 1m.

FREQUENCY RESPONSE AND DISTORTION CURVES



Note: on axis frequency response measured coupled to TD-245 horn in anechoic chamber, 1w @ 1m.

Polígono Industrial Moncada II · C/. Pont Sec, 1c · 46113 MONCADA - Valencia (Spain) · Tel. (34) 96 130 13 75 · Fax (34) 96 130 15 07 · http://www.beyma.com · E-mail: beyma@beyma.com ·