21NLW9400

Extended Low Frequency Neo Transducer

Key Features

97,5 dB SPL 1W / 1m average sensitivity
100 mm (4 in) Interleaved Sandwich Voice coil (ISV)
2400 Watt program power handling
Double surround controls cone edge excursion
Unlimited life lead wire construction
Weather protected treated membrane and plates for outdoor usage

High grade neodymium magnet assembly Recommended for subwoofer usage in compact vented enclosures



022214N940 4 Ohm 022218N940 8 Ohm 027214N940 R-Kit 40hm 027218N940 R-Kit 80hm

General Description

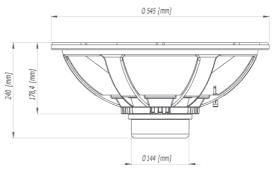
The 21NLW9400 is a 21" (540 mm) extended low frequency loudspeaker, designed for use as a subwoofer component in vented configuration. The loudspeaker design provides clean and undistorted LF reproduction at a very high SPL and enables the transducer to withstand high power levels without damage. For optimum results we recommend amplifiers able to deliver 2400 Watt program power.

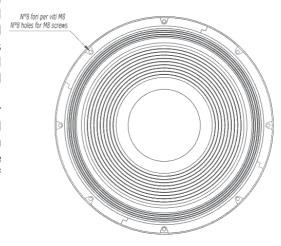
The high grade neodymium magnet assembly is able to resist to the $\frac{1}{8}$ most demanding environmental operative conditions.

21NLW9400 features include a unique Double Surround designed for control and support cone edge travel and resist against mechanical deformation in compact enclosure high pressure conditions. The whole suspension system offers extremely controlled transient response.

The 100mm (4 in) copper round wire voice coil, based on Interleaved Sandwich Voice coil (ISV) technology, provides high levels of thermal stability and durability. The ISV technology achieves a balanced linear motor unit exerting an exceptionally high force factor. This is realised through a high strength fiberglas former with half the coil wound half on the outside and half on the inside and bonded together using unique high-temperature resin adhesives.

21NLW9400 is able to perform properly under inclement weather conditions: the exclusive cone treatment improves pulp strength and gives water repellent properties to both sides of the cone. In addition, the special treatment applied to top and back plates of the magnetic structure is far more resistant to the corrosive effects of salts and oxidization.





Extended Low Frequency Neo Transducer

GENERAL SPECIFICATIONS

NOMINAL DIAMETER	533 mm (21 in)
RATED IMPEDANCE	4 ohm
AES POWER (1)	1200W
PROGRAM POWER (2)	2400W
PEAK POWER (3)	7000W
SENSITIVITY (4)	97.5 dB
FREQUENCY RANGE (5)	30 - 1500 Hz
POWER COMPRESSION @ -10	0,7 dB
DB (6)	
POWER COMPRESSION @ -3	1,4 dB
DB	
POWER COMPRESSION @ FULL	2.1 dB
POWER	,
MAX RECOMM. FREQUENCY	250 Hz
RECOMM. ENCLOSURE VOLUME	120 ÷ 500 lt. (4.24 ÷ 17.66 cuft)
MINIMUM IMPEDANCE	4.1 ohm at 25°C
MAX PEAK TO PEAK EXCURSION	40 mm (1.57 in)
VOICE COIL DIAMETER	100 mm (4 in)
VOICE COIL WINDING MATERIAL	Copper round wire
SUSPENSION	Triple roll, Treated Polycotton
CONF	Curved ribbed fiberglass loaded
00112	cellulose
	ochalooo

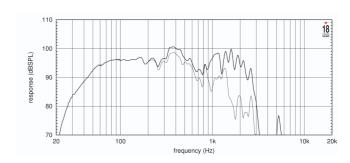
THIELE SMALL PARAMETERS (7)

33 Hz
3.5 ohm
0,1662 sq.mt. (257.6 sq.in.)
8,85
0,36
0,35
340 lt. (12 cuft)
248 gr. (0.54 lb)
23 Tm
±9,5 mm (±0.37 in)
1,51 mH
97,8 dB

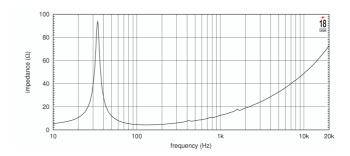
MOUNTING INFORMATIONS

Overall diameter	545 mm (21,46 in)
N. of mounting holes	8
Mounting holes diameter	8,5 mm (0,33 in)
Bolt circle diameter	520 mm (20.47 in)
Front mount baffle cutout	492 mm (19.37 in)
diameter	
Rear mount baffle cutout	490 mm (19.3 in)
diameter	
Total depth	240 mm (9.45 in)
Flange and gasket thickness	19,5 mm (0.77 in)
Net weight	9,45 kg (20.8 lb)
Shipping weight	10,8 kg (23.8 lb)
CardBoard Packaging	570 x 570 x 290 mm (19 x 19 x 10,1 in)
dimensions	

FREQUENCY RESPONSE CURVE OF 21NLW9400 MADE ON 250 LIT. ENCLOSURE TUNED AT 28HZ IN FREE FIELD (4PI) ENVIRONMENT. ENCLOSURE CLOSES THE REAR OF THE DRIVER. THE THIN LINE REPRESENTS 45 DEG. OFF AXIS FREQUENCY RESPONSE.



FREE AIR IMPEDANCE MAGNITUDE CURVE



NOTES

- (1) AES power is determined according to AES2-1984 (r2003) standard
- (2) Program power rating is measured in 250 lit enclosure tuned 28 Hz using a 40-400Hz band limited pink noise test signal 50% duty cycle applied continuously for 2 hours.
- (3) The peak power rating represents the maximum permitted instantaneous peak power level over a maximum period of 10ms which will be withstood by the loudspeaker without damage.
- (4) Sensitivity represents the averaged value of acoustic output as measured on the forward central axis of cone, at distance 1m from the baffle panel, when connected to 2,83V sine wave test signal swept between 100Hz and 500Hz with the test specimen mounted in the same enclosure as given for (1) above.
- (5) Frequency range is given as the band of frequencies delineated by the lower and upper limits where the output level drops by 10 dB below the rated sensitivity in half space environment.
- (6) Power compression represents the loss of sensitivity for the specified power, measured from 40-400 Hz, after a 5 min pink noise preconditioning test at the specified power.
- (7) Thiele Small parameters are measured after the test specimen has been conditioned by AES power and represent the expected long term parameters after a short period of use.
- (8) Linear Math. Xmax is calculated as (Hvc-Hg)/2 + Hg/4 where Hvc is the coil depth and Hg is the gap depth.