WOOFER L18P300ND

Professional Low Frequency Transducer

PART NUMBER 11100037

The L18P300ND is derived from L18P300 but with a neo magnetic design and manufactured with a newly designed aluminum basket that provides an excellent ventilation of voice coil, this solution is perfectly compatible with the ferrite version for size and performance . The neo magnetic assembly use a 15mm thickness plates that ensure a high flux density in the gap , low power compression and excellent heat dissipation. A specially designed of M-roll suspensions that combined with a double silicon spider ensure an excellent linear piston control and an undistorted low frequency reproduction at very high power.

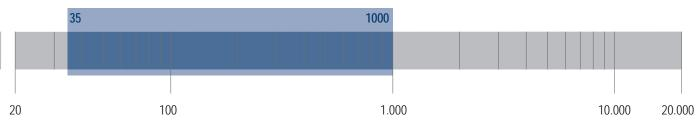
Features

- 4-inch , fibreglass inside-outside copper voice coil
- 2000W continuous program power handling
- 97dB Sensitivity
- 35Hz -1KHz Frequency range
- Forced air ventilation and 15mm top plate for minimum power compression
- Dual spider design with silicon based dampening control
- M-roll surround and exponential cone geometry
- Neo magnetic assembly
- The net weight of L18P300ND result half in comparison to the ferrite version.

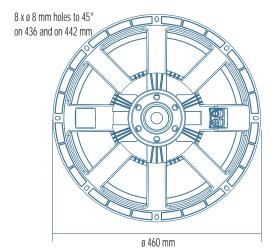
Applications

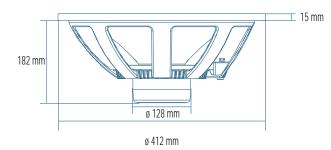
The L18P300ND finds its application in bass reflex and band pass system. Its capacity to reproduce extremely low frequencies along with extraordinary definition make it a no compromise woofer in its category, ideal for live and recorded music.

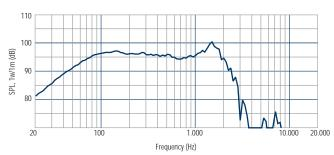




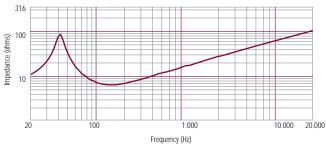








Frequency response curve of the loudspeaker taken in a hemispherical, free field environment and mounted in a closed box with an internal volume of 600 litres (21,2 cu.ft) enclosing the rear of the driver.



Impedance magnitude curve measured in free air.

General Specifications

Nominal Diameter	460/18	mm/inch
Rated Impedance	8	ohm
Program Power 1	2000	Watts
Power handling capacity ²	1000	Watts
Sensitivity ³	97	dB
Frequency Range	35 - 1000	Hz
Effective Piston Diameter	380/14.9	mm/inch
Max Excursion Before Damage (peak to peak)	40/1.57	mm/inch
Minimum Impedance	6.0	ohm
Voice Coil Diameter	100/4	mm/inch
Voice Coil Material	Copper	
Voice Coil Winding Depth	23/0.90	mm/inch
Number of layers	2	
Kind of layer	inside/outside	
Top Plate Thickness	15/0.6	mm/inch
Cone Material	No pressed pulp	
Cone Design	Curved	
Surround Material	Polycotton	
Surround Design	M-roll	

Thiele - Small Parameters 4

Resonance frequency	Fs	33	Hz
DC resistance	Re	5.0	ohm
Mechanical factor	Qms	8.3	
Electrical factor	Qes	0.33	
Total factor	Qts	0.32	
BL Factor	BL	23.5	T·m
Effective Moving Mass	Mms	180	gr
Equivalent Cas air load	Vas	230	liters
Effettive piston area	Sd	0.113	m ²
Max. linear excursion (mathematical) ⁵	Xmax	7.8	mm
Voice - coil inductance @ 1KHz	Le1K	1.9	mH
Half-space efficiency	Eff	2.30	%

Mounting Information

Overall Diameter	460/18.1	mm/inch
Bolt Circle Diameter	436-446/17.1-17.4	mm/inch
Bolt Hole Diameter	8/0.31	mm/inch
Front Mount Baffle Cut-out	416/16.3	mm/inch
Rear Mount Baffle Cut-out	418/16.4	mm/inch
Depth	206/8.1	mm/inch
Volume occupied by the driver ⁶	5.5/0.19	liters/ft3

Shipping Information

Net Weight	6.5/14.3	Kg/Lbs
Shipping Weight	7 3/16 1	Ka/I bs

Notes to Specifications

1 Program Power is defined as 3 dB greater than AES power. - 2 AES standard. - 3 Sensitivity measurement is based on a 100-500 Hz pink noise signal with input power of 2.83V @ 8 0hms. - 4 Thiele-Small parameters are measured after a 2 hour warm up period running the loudspeaker at full power handling capacity. - 5 The maximum linear excursion is calculated as: (Hvc - Hg)/2 + Hg/4 where Hvc is the voice coil depth and Hg the gap depth. - 6 Calculated for front mounting on 18 mm thick hoard