## **SPECIFICATIONS**



## SW215WA01 / 02 8½" paper cone subwoofer, 4 / 8 ohm

8½" High Performance Steel Frame Subwoofer Unit. Suitable for dedicated subwoofer applications and as low frequency transducers in 2½-, 3- and multi-way speaker systems.

#### **FEATURES**

- Balanced Drive motor structure for optimal drive force symmetry resulting in largely reduced even order harmonic distortion
- · Large linear stroke, ensuring low distortion at high output levels
- Rigid air-dried paper cone to ensure piston motion even at high levels for reduced distortion
- Rigid steel chassis with extensive venting for lower air flow speed reducing audible distortion
- Vented center pole with dual flares for reduced noise level at large cone excursions
- Heavy-duty fiber glass voice coil former to reduce mechanical losses resulting in better dynamic performance and low-level details
- · Large motor structure for better control and power handling
- Built-in alu field-stabilizing ring for reduced distortion at high levels
- Low-loss suspension (high Qm) for better reproduction of details and dynamics
- · Black plated motor parts for better heat transfer to the surrounding air
- Conex spider for better durability under extreme conditions
- Gold plated terminals to ensure long-term trouble free connection
- Delivered with foam gasket attached for hassle-free mounting and secure cabinet sealing



### **NOMINAL SPECIFICATIONS**

	Parameter	SW215WA01		SW215WA02		
Notes		Before burn-in	After burn-in	Before burn-in	After burn-in	Unit
	Nominal size	8	1/2	8½		[inch.]
	Nominal impedance	4	4	8		[ohm]
	Recommended max. upper frequency limit	50	00	500		[Hz]
1, 3	Sensitivity, 2.83V/1m	8	9			[dB]
2	Power handling, short term, IEC 268-5, no additional filtering	1,5	500	1,500		[W]
2	Power handling, long term, IEC 268-5, no additional filtering	400		400		[W]
2	Power handling, continuous, IEC 268-5, no additional filtering	ring 150 206		150		[W]
	Effective radiating area, Sd			206		[cm²]
3, 6	Resonance frequency (free air, no baffle), F <sub>S</sub>	33	30	35		[Hz]
	Moving mass, incl. air (free air, no baffle), M <sub>ms</sub> 53		3	49		[g]
3	Force factor, Bxl	8.45		11.4		[N/A]
3, 6	Suspension compliance, C <sub>ms</sub>	0.43	0.54	0.43		[mm/N]
3, 6	Equivalent air volume, Vas	26	32.5	26		[lit.]
3, 6	Mechanical resistance, R <sub>ms</sub>	1.0	1.0	1.0		[Ns/m]
3, 6	Mechanical Q, Q <sub>ms</sub>	11	10	10.7		[-]
3, 6	Electrical Q, Qes	0.51	0.46	0.52		[-]
3, 6	Total Q, Qts	0.49	0.44	0.49		[-]
4	Voice coil resistance, RDC	3	.3	6.3		[ohm]
5	Voice coil inductance, Le (measured at 1 kHz)	1.2 39 25 5 ±10		1.7 39 25		[mH]
	Voice coil inside diameter					[mm]
	Voice coil winding height					[mm]
	Air gap height			5		[mm]
	Theoretical linear motor stroke, Xmax			±10		[mm]
	Magnet weight					[g]
	Total unit net weight excl. packaging	2.4		2.4		[kg]
3, 5	Krm	7.0		10.4		[mohm]
3, 5	Erm	0.68		0.94		[-]
3, 5	K <sub>xm</sub>	6.9		15.1		[mH]
3, 5	E <sub>xm</sub>	0.78		0.74		[-]

- Note 1 Measured in infinite baffle.
- Note 2 Tested in free air (no cabinet).
- Note 3 Measured using a semi-constant current source, nominal level 2 mA.
- Note 4 Measured at 25 deg. C
- Note 5 It is generally a rough simplification to assume that loudspeaker transducer voice coils exhibit the characteristics of an inductor. Instead it is a far more accurate approach to use the more advanced model often referred to as the "Wright empirical model", also used in LEAP-4 as the TSL model (www.linearx.com), involving parameters K<sub>TM</sub>, E<sub>TM</sub>, K<sub>XM</sub>, and E<sub>XM</sub>. This more accurate transducer model is described in a technical paper here at our web site.
- Note 6 After burn-in specifications are measured 12 hours after exiting the transducer by a 20 Hz sine wave for 2 hours at level 10 V<sub>RMS</sub>.

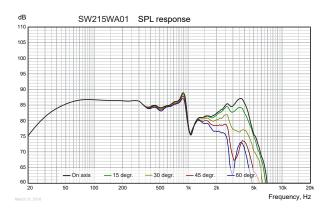
  The unit is not burned in before shipping.

Specifications are subject to change without any further notice. Copyright © 2016 by Wavecor Ltd., Guangzhou, China. All rights reserved. Wavecor® is a registered trademark of Wavecor Ltd. For more information please visit <a href="https://www.Wavecor.com">www.Wavecor.com</a>

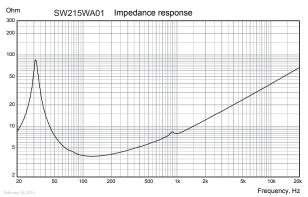
# **SPECIFICATIONS**



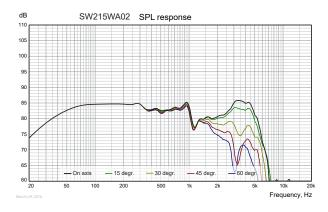
## SW215WA01 / 02 8½" paper cone subwoofer, 4 / 8 ohm



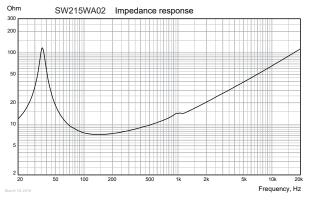
Measuring conditions, SPL
Driver mounting: Flush in infinite
baffle, back side open (no cabinet)
Microphone distance: 1.0 m
Input signal: 2.83 VRMS stepped sine
wave
Smoothing: 1/6 oct.



Measuring conditions, impedance
Driver mounting: Free air, no baffle,
back side open (no cabinet)
Input signal: Stepped sine wave, semicurrent-drive, nominal current 2 mA
Smoothing: None



Measuring conditions, SPL
Driver mounting: Flush in infinite
baffle, back side open (no cabinet)
Microphone distance: 1.0 m
Input signal: 2.83 VRMS stepped sine
wave
Smoothing: 1/6 oct.



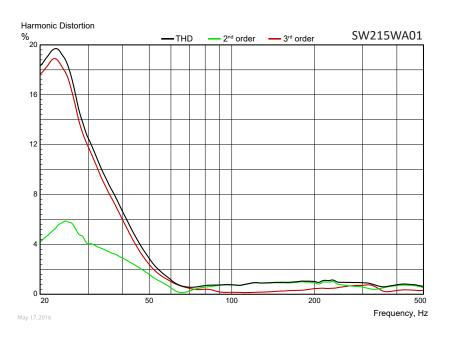
Measuring conditions, impedance
Driver mounting: Free air, no baffle,
back side open (no cabinet)
Input signal: Stepped sine wave, semicurrent-drive, nominal current 2 mA
Smoothing: None

Specifications are subject to change without any further notice. Copyright © 2016 by Wavecor Ltd., Guangzhou, China. All rights reserved. Wavecor® is a registered trademark of Wavecor Ltd.

For more information please visit <a href="https://www.Wavecor.com">www.Wavecor.com</a>



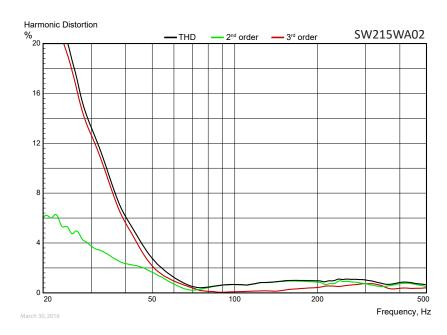
# SW215WA01 / 02 8½" paper cone subwoofer, 4 / 8 ohm



#### Measuring conditions, Harmonic Distortion

Driver mounting: In sealed, heavily stuffed enclosure, internal volume 29 lit., baffle dimensions 336 mm x 336 mm Microphone distance: 0.5 m

Input signal: Stepped sine wave, 7.7 VRMS (SW215WA01) / 11 VRMS (SW215WA02) Smoothing: 1/6 oct.



Specifications are subject to change without any further notice. Copyright © 2016 by Wavecor Ltd., Guangzhou, China. All rights reserved. Wavecor® is a registered trademark of Wavecor Ltd.

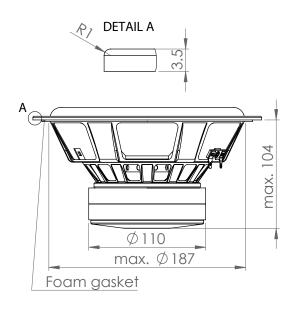
For more information please visit <a href="https://www.Wavecor.com">www.Wavecor.com</a>

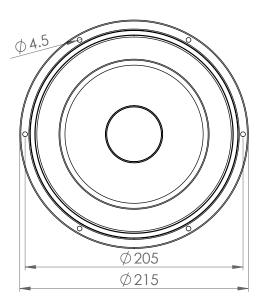


# SW215WA01 / 02 8½" paper cone subwoofer, 4 / 8 ohm

## **OUTLINE DRAWING (nominal dimensions)**

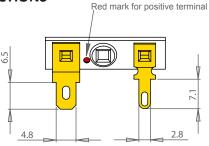
#### Dimensions in mm





March 5, 2014

### **CONNECTIONS**



Thickness, both terminals: 0.5 mm Terminal plating: Gold

### PACKAGING AND ORDERING INFORMATION

Part no. SW215WA01-01	4 ohm version, individual packaging (one piece per box)
Part no. SW215WA02-01	8 ohm version, individual packaging (one piece per box)

Latest update: Jun. 24, 2016