#### **SPECIFICATIONS**



## WF120BD03/04/07/08 4¾" die cast, paper cone mid/woofers, 4/8 ohm



The 4¾" transducers WF120BD03 (4 ohm) and WF120BD04 (8 ohm) were designed as high performance bass and midrange units for very compact monitors and high-end hi-fi speakers.

The only difference between WF120BD03 and WF120BD07 is the shape of the mounting flange of the frames. WF120BD04 and WF120BD08 differ in the same way.

#### **FEATURES**

- Balanced Drive motor structure for optimal drive force symmetry resulting in largely reduced even order harmonic
- Copper cap on center pole to reduce voice coil inductance and to minimize variations in voice coil inductance as a function of voice coil position
- Black coated semi-air-dried paper cone
- Rigid die cast alu chassis with extensive venting for lower air flow speed reducing audible distortion
- Vented voice coil former for reduced distortion and compression
- Vented center pole with dual flares for reduced noise level at large cone excursions
- Heavy-duty black fiber glass voice coil former to reduce mechanical losses resulting in better dynamic performance and
- Large motor with 11/4" voice coil diameter for better control and power handling
- Built-in alu field-stabilizing ring for reduced distortion at high levels
- Low-loss suspension (high Qm) for better reproduction of details and dynamics
- Black motor parts for better heat transfer to the surrounding air
- Conex spider for better durability under extreme conditions
- Gold plated terminals to ensure long-term trouble free connection



Above: WF120BD03, WF120BD04 Below: WF120BD07, WF120BD08



#### NOMINAL SPECIFICATIONS

Notes	Parameter	WF120BD03 / WF120BD07		WF120BD04 / WF120BD08		Unit
		Before burn-in	After burn-in	Before burn-in	After burn-in	Oilit
	Nominal size	4	3/4	43/4		[inch.]
	Nominal impedance	4 8		[ohm]		
	Recommended max. upper frequency limit		4 4		[kHz]	
1	Sensitivity, 2.83V/1m (average SPL in range 300 - 1,000 Hz)	88.5		86		[dB]
2	Power handling, short term, IEC 268-5, no additional filtering					[W]
2	Power handling, long term, IEC 268-5, no additional filtering					[W]
2	Power handling, continuous, IEC 268-5, no additional filtering	50		50		[W]
	Effective radiating area, Sd	5	4	5	4	[cm²]
3, 6	Resonance frequency (free air, no baffle), Fs	70		71.5		[Hz]
	Moving mass, incl. air (free air, no baffle), Mms	6.	55	6.	25	[g]
3	Force factor, Bxl	4.5		5.5		[N/A]
3, 6	Suspension compliance, C <sub>ms</sub>	0.79	1.03	0.79	1.03	[mm/N]
3, 6	Equivalent air volume, Vas	3.25	4.25	3.25	4.25	[lit.]
3, 6	Mechanical resistance, Rms	0.49	0.42	0.49	0.42	[Ns/m]
3, 6	Mechanical Q, Qms	5.9	6.0	5.7	5.9	[-]
3, 6	Electrical Q, Q <sub>es</sub>	0.46	0.40	0.56	0.49	[-]
3, 6	Total Q, Qts	0.42	0.37	0.51	0.45	[-]
4	Voice coil resistance, RDC	3	.2	6.0		[ohm]
5	Voice coil inductance, Le (measured at 10 kHz)	0.086		0.14		[mH]
	Voice coil inside diameter	26		26		[mm]
	Voice coil winding height	12		12		[mm]
	Air gap height	4		4		[mm]
	Magnet weight	430		430		[g]
	Total unit net weight excl. packaging	1.04		1.04		[kg]
3, 5	K <sub>rm</sub>	27		33		[mohm]
3, 5	E <sub>rm</sub>	0.43		0.44		[-]
3, 5	K <sub>xm</sub>	198		430		[mH]
3, 5	E <sub>xm</sub>	0.17		0.14		[-]
3, 4, 5	E <sub>xm</sub>	0.32		0.27		[-]

Measured in infinite baffle Note 1

Tested in free air (no cabinet). Note 2

Measured using a semi-constant current source, nominal level 2 mA.

Note 4 Measured at 25 deg. C Note 5

It is generally a rough simplification to assume that loudspeaker transducer voice coils exhibit the characteristics of an inductor. Instead it is a far more accurate approach to use the more advanced model often referred to as the "Wright empirical model", also used in LEAP-4 as the TSL model (www.linearx.com), involving parameters K<sub>TM</sub>, E<sub>TM</sub>, K<sub>XM</sub>, and E<sub>XM</sub>. This more accurate transducer model is described in a technical paper here at our web site. Note 6 After burn-in specifications are measured 12 hours after exiting the transducer by a 20 Hz sine wave for 2 hours at level 7.75/11 V<sub>RMS</sub> (4/8 ohm ver-

sion). The unit is not burned in before shipping.

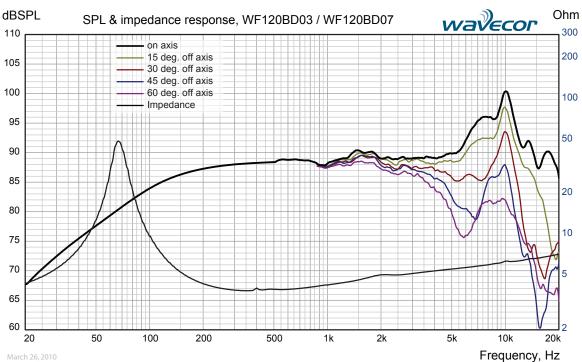
Specifications are subject to change without any further notice. Copyright © 20013 - 2014 by Wavecor Ltd., Guangzhou, China. All rights reserved. For more information please visit www.Wavecor.com

### **SPECIFICATIONS**



### WF120BD03/04/07/08 43/4" die cast, paper cone mid/woofers, 4/8 ohm

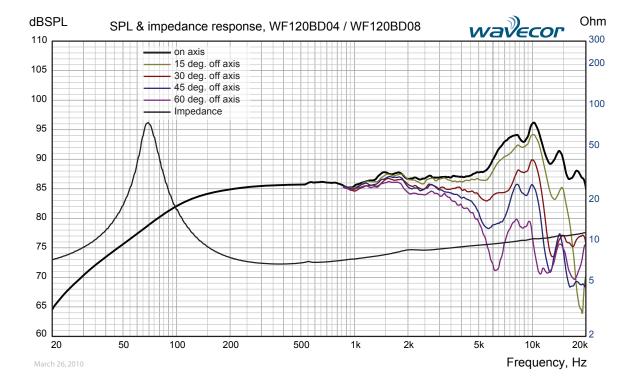




Measuring conditions, SPL
Driver mounting: Flush in infinite
baffle, back side open (no cabinet)
Microphone distance: 1.0 m
Input signal: 2.83 VRMS stepped sine wave

Smoothing: 1/6 oct.

Measuring conditions, impedance
Driver mounting: Free air, no baffle,
back side open (no cabinet)
Input signal: Stepped sine wave, semicurrent-drive, nominal current 2 mA
Smoothing: None



Specifications are subject to change without any further notice. Copyright © 20013 - 2014 by Wavecor Ltd., Guangzhou, China. All rights reserved. Wavecor® is a registered trademark of Wavecor Ltd. For more information please visit **www.Wavecor.com** 

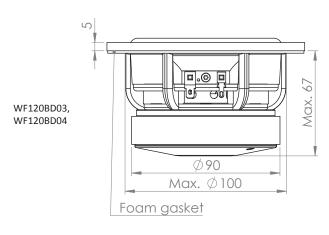
### **SPECIFICATIONS**

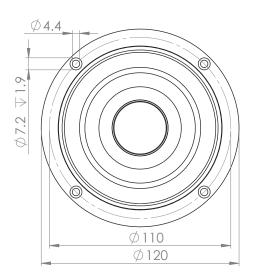


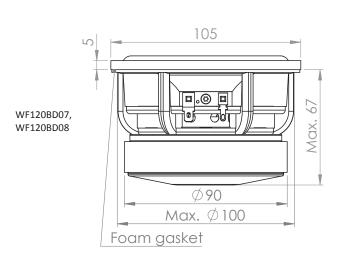
## WF120BD03/04/07/08 43/4" die cast, paper cone mid/woofers, 4/8 ohm

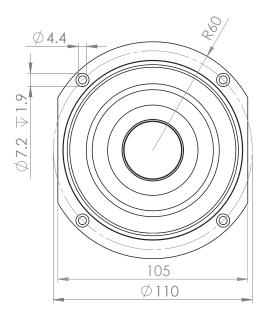


# OUTLINE DRAWING (nominal dimensions, mm)

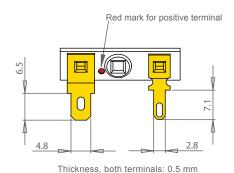








#### **CONNECTIONS**



Terminal plating: Gold

#### PACKAGING AND ORDERING INFORMATION

Part no. WF120BD03-01	4 ohm version, round, individual packaging (one piece per box)			
Part no. WF120BD03-02	4 ohm version, round, bulk packaging			
Part no. WF120BD04-01	8 ohm version, round, individual packaging (one piece per box)			
Part no. WF120BD04-02	8 ohm version, round, bulk packaging			
Part no. WF120BD07-01	4 ohm version, truncated, individual packaging (one piece per box)			
Part no. WF120BD07-02	4 ohm version, truncated, bulk packaging			
Part no. WF120BD08-01	8 ohm version, truncated, individual packaging (one piece per box)			
Part no. WF120BD08-02	8 ohm version, truncated, bulk packaging			

Latest update: August 17, 2014

Specifications are subject to change without any further notice. Copyright © 20013 - 2014 by Wavecor Ltd., Guangzhou, China. All rights reserved. Wavecor® is a registered trademark of Wavecor Ltd. For more information please visit **www.Wavecor.com**